

IOM SLO ETHIOPIA SITUATION REPORT

SOUTH SUDANESE INFLUX IN GAMBELLA

10 January 2017



IOM Medical staff conducting pre-departure medical screening of asylum-seeker in Akobo entry point.

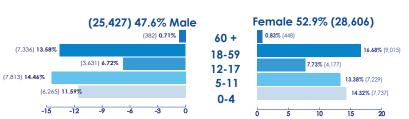
KFY FIGURFS

54,033 refugees relocated from January 2016 to 10 January 2017

18,442 HHs relocated from January 2016 to 10 January 2017

HIGHLIGHTS

- A total of 54,033 South Sudanese refugees (18,442 Households) have been relocated from Pagak and Akobo entry points to five camps (Pugnido 2, Kule, Jewi, Tierkidi and Nguenyyiel) in Gambella Region from 15 January 2016 to 10 January 2017 using buses and boats. The majority of these refugees are women and children.
- 04 and 10 January: 793 individuals (245 HHs) were transported from Pagak entry point to Nguenyyiel camp.
- IOM transported 5,917 individual asylum-seekers (1,441 HHs) from Akobo by boat since movements began on 2 December. Each movement is accompanied by IOM operations and medical staff to Burbiey and onwards to Matar where they were welcomed at the transit site for the night. They continued their journey the following 32.77% Boys, 35.43% Girls day by bus to Ngunyyiel Refugee Camp site.
- IOM provided transportation assistance to 1,695 refugees relocated from Tierkidi camp to Nguenyyiel camp.
- Nguenyyiel camp is accommodating 26,185 refugees to date. Jewi, Tierkidi, Kule and Pugnido 2 camps received 12,162, 16,236, 604 and 541 new individuals respectively since 15 January.



| Date | From | То | Total No. of Refugees | |
|-----------|-------------|----------------------------------|-----------------------|-------------------|
| | Entry Point | Camp | HH | Total Individuals |
| January | Pagak | Pugnido 2 | 108 | 541 |
| September | Pagak | Jewi, Tierkidi, Kule | 6809 | 18432 |
| October | Pagak | Jewi, Tierkidi, Kule, Nguenyyiel | 6,248 | 16,834 |
| November | Pagak | Nguenyyiel | 2,413 | 7,464 |
| December | Akobo | Burbiey-Matar-Nguenyyiel | 1441 | 5917 |
| December | Pagak | Nguenyyiel | 1178 | 4052 |
| 4-Jan-17 | Pagak | Nguenyyiel | 242 | 780 |
| 10-Jan-17 | Gambella | Nguenyyiel | 3 | 13 |
| Total | | | 18,442 | 54,033 |

DEMOGRAPHICS

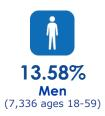


68.2% Children (36,852 ages 0-17 17,709 Boys & 19,143 Girls)

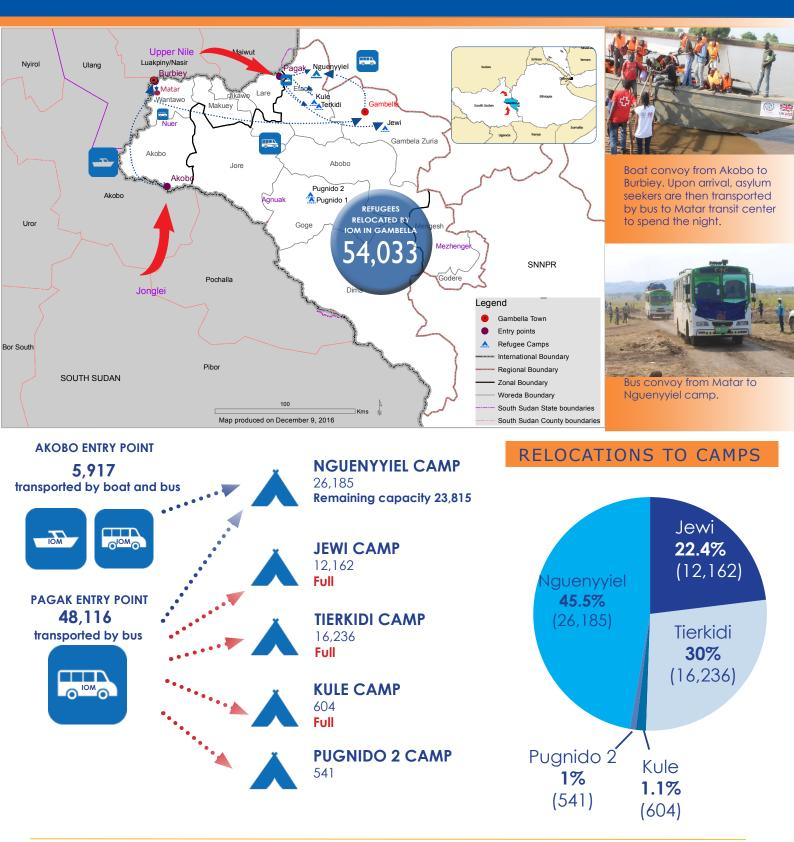




16.68% Women (9,015 ages 18-59)



RELOCATION



IOM appreciates the invaluable support of donors and partners that enabled us to reach out to those most in need









